# Design Guidelines



## Bibliography

- "Vista Santa Rosa Community Plan & Research Report"
- "Can City and Farm Coexist?"
- "Vista Santa Rosa Planned Development Overlay Zone"
- Information, Thoughts and Photographs from members of The Vista Santa Rosa Association and Others in the Community
















#### **Estate lots**



#### **Agricultural Uses**



#### Agricultural Uses



**Equestrian Uses** 



**Equestrian Uses** 



**Equestrian Uses** 



#### **Street Trees and Windrows**



#### **Oleander - Grows too Large**




#### **Ever-present Date Palms**





























DATE PALMS




























**Fences** 







#### Fences



#### Fences







#### **Fences**



**Reservoirs & Basins** 











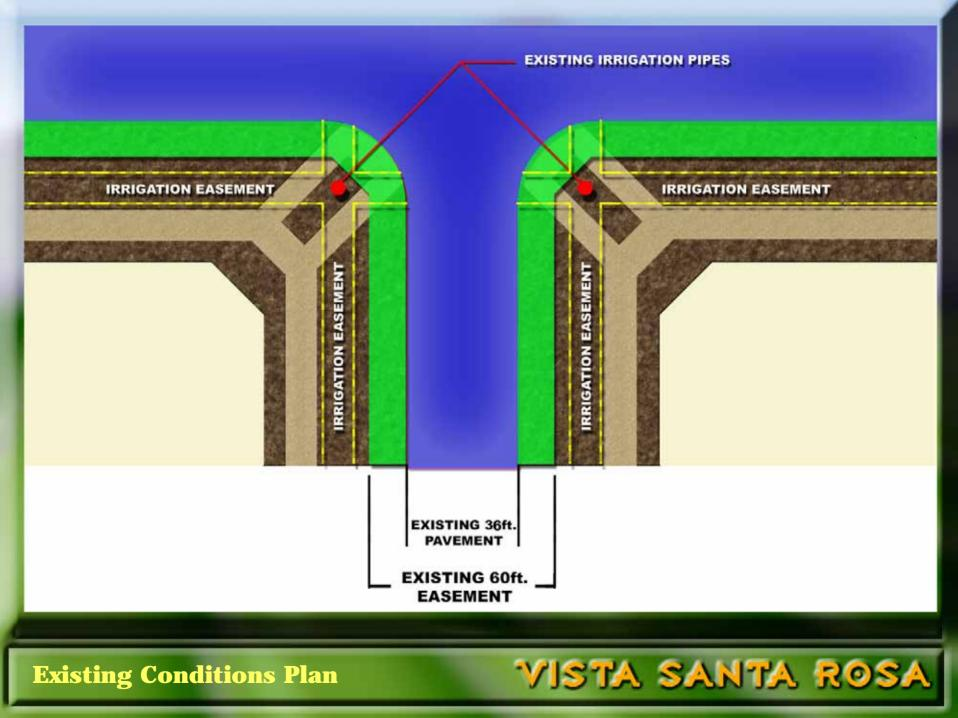


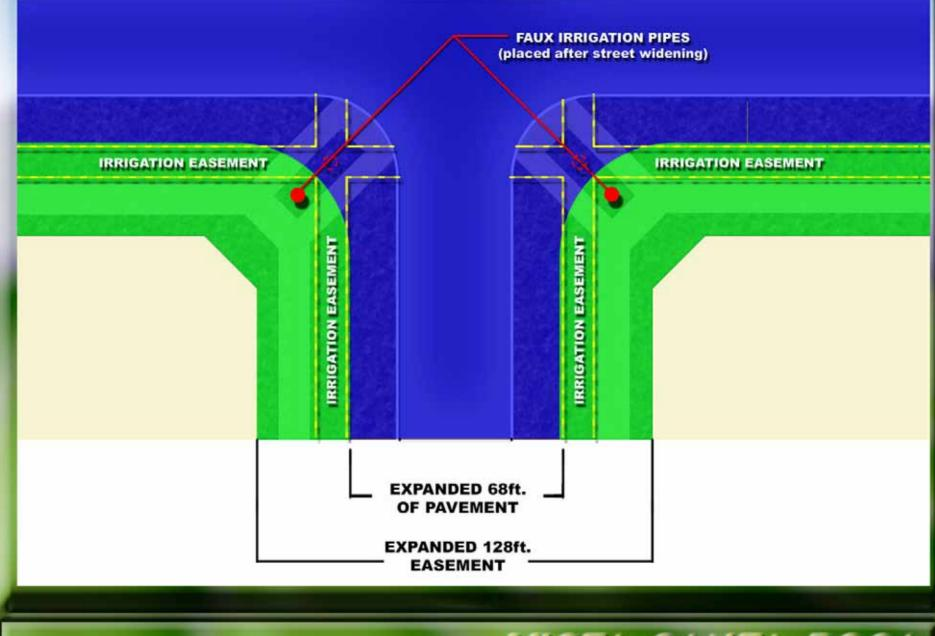


#### EASTERN COACHELLA VALLEY AREA PLAN CIRCULATION

Symbol	R.O.W	. Road Type
	220 ft	EXPRESSWAY
	152 ft	URBAN ARTERIAL
	128 ft	ARTERIAL
	118 ft	MAJOR HIGHWAY
	100 ft	SECONDARY HIGHWAY

#### VISTA SANTA ROSA DESIGN GUIDELINES





**Expanded R.O.W. Plan** 



## CREATE AN IMAGE THAT REFLECTS VISTA SANTA ROSA



# **VSR Character**

- Rural
- Agricultural
- Equestrian
- Unpretentious
- Unadorned
- Simple EleganceClean Style

- Open
- Mt. Vistas
- Windblown
- Utilitarian
- Desert Lifestyle

- Hot & Dry
- Natural

## **STEP ONE**

# CREATE A VISTA SANTA ROSA LOGGO






**Neighbors Logo Concepts** 




**Logo Concepts** 

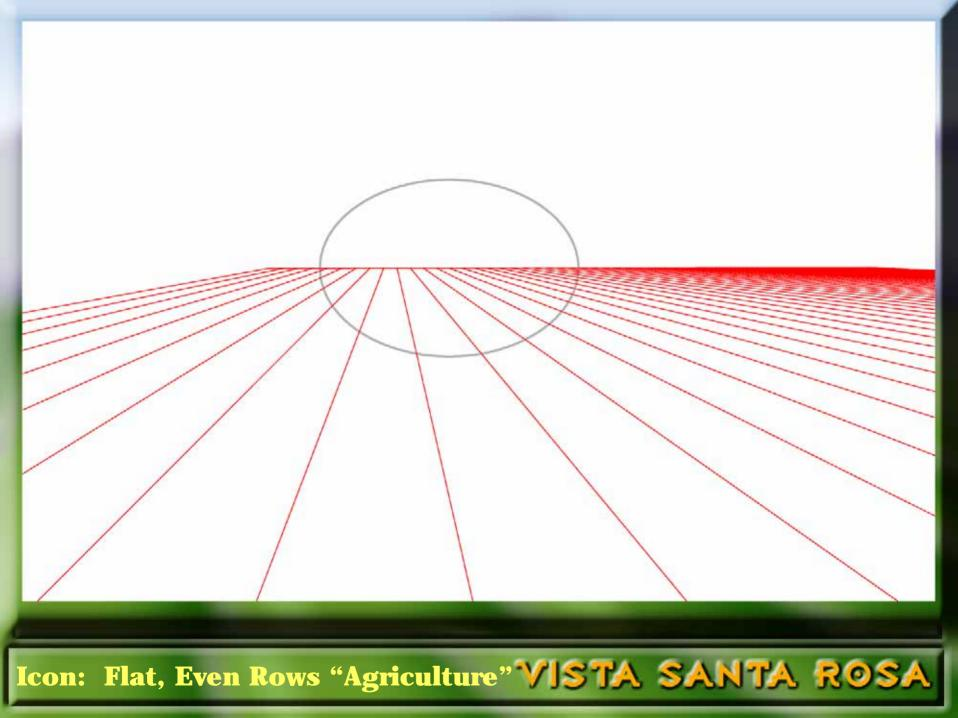




**Logo Concepts** 















## **STEP TWO**

DETERMINE SOME IDENTITY STEPS THAT CAN BE IMPLEMENTED IMMEDIATELY & INEXPENSIVELY








**Pipes Painted with Vinyl "Wraps"** 







#### **Intersection with Existing Pipes**



**Pipes with Logo Wraps** 







**Existing Street Sign** 



**New Custom Street Sign and Post** 



### **KEY DESIGN FEATURES**

Design Elements that are permanent

Elements that become ICONS, instantly recognizable as part of VISTA SANTA ROSA

Elements that read so strong they carry the theme on their own, allowing flexibility in the use of other lesser elements





# **Design Icon Two**



# PAINTED AND WRAPPED PRESSURE REGULATOR PIPE



# **Design Icon Three**

CUSTOM STREET SIGNS





### **Design Icon Five**

# **DATE PALMS**



# **Design Icon Six**

# WHITE RAIL EQUESTRIAN FENCING

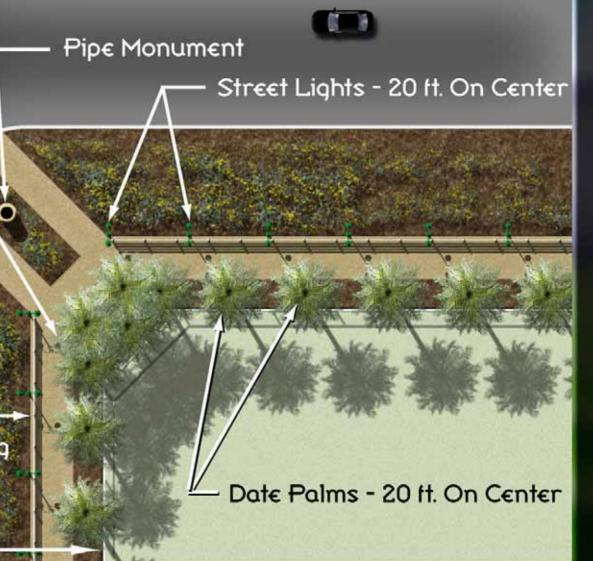
# Design Icon Seven WHITE AGRICULTURAL FENCING



10 ft. Wide Decomposed Granite, Multipurpose Trail —

> White Rail – Equestrian Fencing

White Agricultural Fencing




ILLUSTRATIVE PLAN OF INTERSECTION VISTA SANTA ROSA

# Date Palms-Pipe Monument Street Lights Rail Fence

### ILLUSTRATIVE PLAN OF INTERSECTION VISTA SANTA ROSA







**TRAIL SYSTEM** 

Symbol	Trail Type
******	MAIN EQUESTRIAN TRAILS These are the same as the Multi-Purpose trails, but have first priority
an of an of he he as	MULTI-PURPOSE TRAILS On Both Sides of Streets as part of Street L andscaping

#### VISTA SANTA ROSA DESIGN GUIDELINES



#### STREET AND INTERSECTION IMPROVEMENTS

Symbol	Improvement
	Roads covered by these Design GuidelinesT
$\bigcirc$	Intersection Improvements to all Four corners of Intersection
6	Intersection Improvements to Three corners of Intersection
D	Intersection Improvements to Two corners of (Intersection
17	Intersection Improvements to One corners of Intersection

#### VISTA SANTA ROSA DESIGN GUIDELINES



